

## **SOLAR ROOF**

Mitrex solar roof panels allow for integration into the colour and pattern of non-solar roofing. Made with high efficiency monocrystalline silicon solar cells for decades of service.

Lightweight, durable, weatherproof, UV-stable and fade-resistant colours, year electricity generation warranty and performance.















ELECTRICAL SPECIFICATIONS	SOLAR ROOF SPANISH CLAY
Test Conditions	STC
Module Power (Pmax)	310W
Maximum Power Voltage (Vpmax)	40.6V
Maximum Power Current (Ipmax)	7.64A
Open Circuit Voltage (Voc)	48.5V
Short Circuit Current (Isc)	8.03A
Module Efficiency	15.3%
Maximum System Voltage (VDC)	1000V (IEC/UL)
Series Fuse Rating	20A
Power & Other Electrical Specification Tolerance	5%
Application Classification	Class A

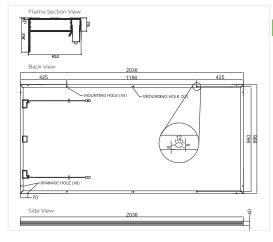
Measurement Conditions: STC 1000 W/m² - AM 1.5 - Temperature 25°C

MECHANICAL PROPERTIES	METRIC
Module Weight	22 kg
Dimensions (H x L x D)	2036 x 996 x 40mm
Mechanical Test Load (Snow/Wind)	5400Pa front load / 5400Pa rear load
Hail Impact Resistance	ø 25mm at 83 km/h
Cells	72 [12x6] Mono-crystalline (158.75 x 158.75mm)
Glass	3.2mm tempered glass, high transmittance, anti-reflective coating
Cables & Connectors (Refer to Installation Manual)	300mm, 1000mm, 1200mm - 4mm², 12 AWG (UL) MC4 from Staubli
A A	

Pattern Orientation	Landscape & Portrait
Backsheet	High durability, UV resistant, PV backsheet
Frame	Anodized aluminum alloy black frame
Bypass Diodes	3 diodes- 30SQ045T (45V max DC blocking voltage, 30A max forward rectified current)
Junction Box	IP68 rated, TUV and UL certified
Fire Rating	Type II

TEMPERATURE RATINGS	
Temperature Coefficient Isc	0.036% /°C
Temperature Coefficient Voc	-0.27% /°C
Temperature Coefficient Pmax	-0.36% /°C
Nominal Module Operating Temperature	42 ± 3°C
Operating Temperature	40°C 185°C

### ENGINEERING DRAWING



### WARRANTY

Product Warranty: 25 years Perfomance Warranty: ≥ 97% end of 1st year

≥ 90% end of 12th year ≥ 80% end of 25th year



UL 61730-1/-2, CSA C22.2 #61730-1/-2, IEC 61730-1/-2, UL 61215-1/-2, IEC 61215-1/-2, CSA 61215-1/-2, CEC Listed

I-V CURVES

-1000 W/m^2 -800 W/m^2

—25 Degree —45 Degree ■65 Degree

200 W/m/2

- Datasheet is subjected to change without prior notice, always obtain the most recent version of

To disasses a support of the datasheet.

- Caution: For professional use only, the installation, handling, and cleaning of PV modules should only be performed by qualified professionals. Read the Installation Manual for mounting specifications before handling, installing and operating modules.




## **SOLAR SIDING**

MITREX


BILLI DING, INTEGRATED SOLAR TECHNOLOGY

Solar Siding comes in 4 popular design options and can be easily incorporated onto new or existing structures. Panels are easy to install, and treated to ensure high performance and low maintenance energy generation.

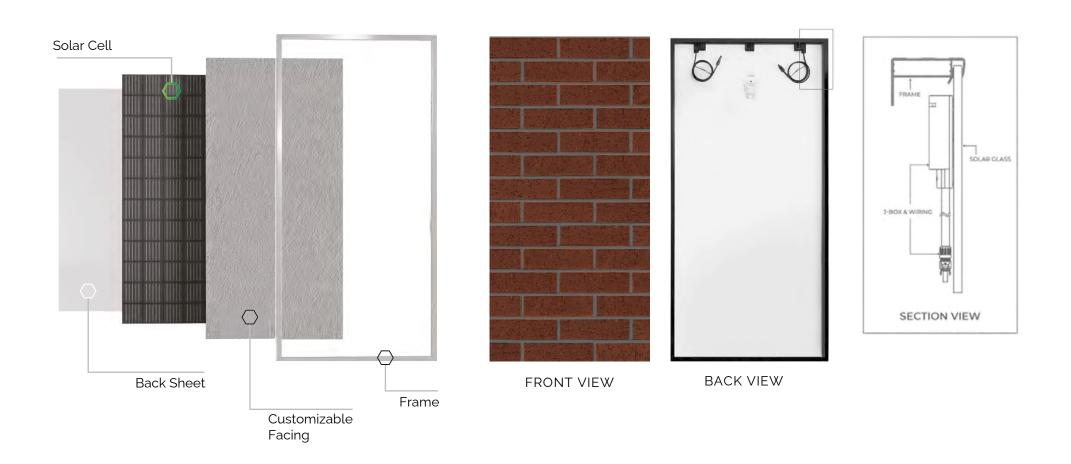













LSK Green Group a.s.













∲305W — Brown Wood

∲345W — Dark grey





















ELECTRICAL SPECIFICATIONS	SOLAR SIDING RUBRICA BRICK
Test Conditions	STC
Module Power (Pmax)	265W
Maximum Power Voltage (Vpmax)	40.7V
Maximum Power Current (Ipmax)	6.51A
Open Circuit Voltage (Voc)	48.3V
Short Circuit Current (Isc)	6.93A
Module Efficiency	13.1%
Maximum System Voltage (VDC)	1000V (IEC/UL)
Series Fuse Rating	20A
Power & Other Electrical Specification Tolerance	5%
Application Classification	Class A

Measurement Conditions: STC 1000 W/m² - AM 1.5 - Temperature 25°C

MECHANICAL PROPERTIES	METRIC
Module Weight	22 kg
Dimensions (H x L x D)	2036 x 996 x 40mm
Maximum Surface Load (Wind / Snow)	2400Pa rear load / 2400Pa front load
Hail Impact Resistance	ø 25mm at 83 km/h
Cells	72 [12x6] Mono-crystalline (158.75 x 158.75mm)
Glass	3.2mm tempered glass, high transmittance, anti-reflective coating
Cables & Connectors (Refer to Installation Manual)	300mm, 1000mm, 1200mm - 4mm², 12 AWG (UL) MC4 from Staubli
Backsheet	High durability, UV resistant, PV backsheet

Type II

2036 x 996 x 40mm 2400Pa rear load / 2400Pa front load  p 25mm at 83 km/h 72 [12x6] Mono-crystalline (158.75 x 158.75mm) 3.2mm tempered glass, high transmittance, anti-reflective coating 300mm, 1000mm, 1200mm - 4mm², 12 AWG (UL) MC4 from Staubli High durability, UV resistant, PV backsheet Anodized aluminum alloy black frame 3 diodes- 30SQ04ST (45V max DC blocking voltage, 30A max forward rectified current)	22 kg	8
2400Pa rear load / 2400Pa front load  Ø 25mm at 83 km/h  72 [12x6] Mono-crystalline (158.75 x 158.75mm)  3.2mm tempered glass, high transmittance, anti-reflective coating  300mm, 1000mm, 1200mm - 4mm², 12 AWG (UL)  MC4 from Staubli  High durability, UV resistant, PV backsheet  Anodized aluminum alloy black frame  3 diodes- 30SQ045T (45V max DC blocking voltage, 30A max forward rectified current)	2036 x 996 x 40mm	6
ø 25mm at 83 km/h  72 [12x6] Mono-crystalline (158.75 x 158.75mm)  3.2mm tempered glass, high transmittance, anti-reflective coating  300mm, 1000mm, 1200mm - 4mm², 12 AWG (UL)  MC4 from Staubli  High durability, UV resistant, PV backsheet  Anodized aluminum alloy black frame  3 diodes- 30SQ045T (45V max DC blocking voltage, 30A max forward rectified current)	2400Pa rear load / 2400Pa front load	
72 [12x6] Mono-crystalline [158.75 x 158.75mm)  3.2mm tempered glass, high transmittance, anti-reflective coating  300mm, 1000mm, 1200mm - 4mm², 12 AWG (UL)  MC4 from Staubli  High durability, UV resistant, PV backsheet  Anodized aluminum alloy black frame  3 diodes- 30SQ045T (45V max DC blocking voltage, 30A max forward rectified current)	ø 25mm at 83 km/h	0
3.2mm tempered glass, high transmittance, anti-reflective coating 300mm, 1000mm, 1200mm - 4mm², 12 AWG (UL) MC4 from Staubli High durability, UV resistant, PV backsheet Anodized aluminum alloy black frame 3 diodes- 30SQ045T (45V max DC blocking voltage, 30A max forward rectified current)	72 [12x6] Mono-crystalline (158.75 x 158.75mm)	
300mm, 1000mm, 1200mm - 4mm², 12 AWG (UL)  High durability, UV resistant, PV backsheet  Anodized aluminum alloy black frame  3 diodes- 30SQ04ST (45V max DC blocking voltage, 30A max forward rectified current)		25 Degree 45 Degree
Anodized aluminum alloy black frame 3 diodes- 30SQ04ST (45V max DC blocking voltage, 30A max forward rectified current)		
3 diodes- 30SQ045T (45V max DC blocking voltage, 30A max forward rectified current)	High durability, UV resistant, PV backsheet	
	Anodized aluminum alloy black frame	
ID69 rated TLIV and III contified	3 diodes- 30SQ045T (45V max DC blocking voltage, 30A	h max forward rectified current)
indo rated, nov and objectimed	IP68 rated, TUV and UL certified	

-1000 W/m^2-800 W/m^2 ----600 W/m^2 ----400 W/m^2 200 W/m/2

I-V CURVES

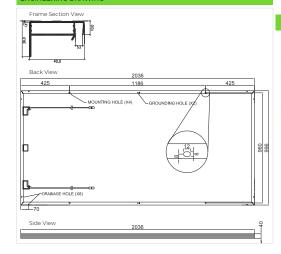
TEMPERATURE RATINGS	
Temperature Coefficient Isc	0.036% /°C
Temperature Coefficient Voc	-0.27% /°C
Temperature Coefficient Pmax	-0.36% /°C
Nominal Module Operating Temperature	42 ± 3°C
Operating Temperature	40°C ≈ ±95°C

### ENGINEERING DRAWING

Frame

Bypass Diodes Junction Box

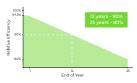
Fire Rating



### WARRANTY

Product Warranty: 25 years Perfomance Warranty: ≥ 97% end of 1st year

≥ 90% end of 12th year ≥ 80% end of 25th year



### CERTIFICATIONS

UL 61730-1/-2, CSA C22.2 #61730-1/-2, IEC 61730-1/-2

- Datasheet is subjected to change without prior notice, always obtain the most recent version of the datasheet.
- Caution For professional use only, the installation, handling, and cleaning of PV modules should only be performed by qualified professionals Read the Installation Manual for mounting specifications before handling, installing and operating modules.














# ∳ 265W — Dark Beige









ELECTRICAL SPECIFICATIONS	SOLAR SIDING DARK BEIGE
Test Conditions	STC
Module Power (Pmax)	265W
Maximum Power Voltage (Vpmax)	40.5V
Maximum Power Current (Ipmax)	6.55A
Open Circuit Voltage (Voc)	48.4V
Short Circuit Current (Isc)	6.84A
Module Efficiency	13.1%
Maximum System Voltage (VDC)	1000V (IEC/UL)
Series Fuse Rating	20A
Power & Other Electrical Specification Tolerance	5%
Application Classification	Class A

Measurement Conditions: STC 1000 W/m2 - AM 1.5 - Temperature 25°C

MECHANICAL PROPERTIES	METRIC
Module Weight	22 kg
Dimensions (H x L x D)	2036 x 996 x 40mm
Maximum Surface Load (Wind / Snow)	2400Pa rear load / 2400Pa front load
Hail Impact Resistance	ø 25mm at 83 km/h
Cells	72 [12x6] Mono-crystalline (158.75 x 158.75mm)
Glass	3.2mm tempered glass, high transmittance, anti-reflective coating
Cables & Connectors (Refer to Installation Manual)	300mm, 1000mm, 1200mm - 4mm², 12 AWG (UL) MC4 from Staubli
Racksheet	High durability LIV resistant DV backsheet

Dimensions (H x L x D)	2036 x 996 x 40mm	4
Maximum Surface Load (Wind / Snow)	2400Pa rear load / 2400Pa front load	2
Hail Impact Resistance	ø 25mm at 83 km/h	0 20 40 60
Cells	72 [12x6] Mono-crystalline (158.75 x 158.75mm)	-15 Degree -5 Degree
Glass	3.2mm tempered glass, high transmittance, anti-reflective coating	25 Degree 45 Degree
Cables & Connectors (Refer to Installation Manual)	300mm, 1000mm, 1200mm - 4mm², 12 AWG (UL) MC4 from Staubli	Temperatures
Backsheet	High durability, UV resistant, PV backsheet	
Frame	Anodized aluminum alloy black frame	
Bypass Diodes	3 diodes- 30SQ045T (45V max DC blocking voltage, 30A max forward rectified current)	
Junction Box	IP68 rated, TUV and UL certified	
Fire Rating	Type II	

TEMPERATURE RATINGS	
Temperature Coefficient Isc	0.036% /°C
Temperature Coefficient Voc	-0.27% /°C
Temperature Coefficient Pmax	-0.36% /°C
Nominal Module Operating Temperature	42 ± 3°C
Operating Temperature	-40°C ~ +85°C

### WARRANTY Product Warranty: 25 years

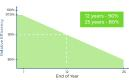
Perfomance Warranty: · ≥ 97% end of 1st year

≥ 90% end of 12th year ≥ 80% end of 25th year

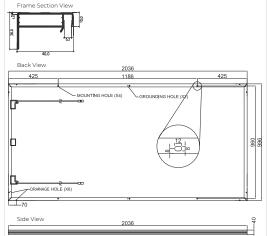


I-V CURVES

-1000 W/m^2-800 W/m^2 \_\_\_\_200 W/m^2 Irradiances



#### ENGINEERING DRAWING



UL 61730-1/-2, CSA C22.2 #61730-1/-2, IEC 61730-1/-2

- Datasheet is subjected to change without prior notice, always obtain the most recent version of

To datasheet is subjected to clange without plan indice, aways obtain the inhalt teath relation to the datasheet.

- Caution: For professional use only, the installation, handling, and cleaning of PV modules should only be performed by qualified professionals. Read the Installation Manual for mounting specifications before handling, installing and operating modules.





















ELECTRICAL SPECIFICATIONS	SOLAR SIDING BROWN WOOD TILE SHINGLES
Test Conditions	STC
Module Power (Pmax)	305W
Maximum Power Voltage (Vpmax)	40.6V
Maximum Power Current (Ipmax)	7.51A
Open Circuit Voltage (Voc)	48.5V
Short Circuit Current (Isc)	7.90A
Module Efficiency	15.0%
Maximum System Voltage (VDC)	1000V (IEC/UL)
Series Fuse Rating	20A
Power & Other Electrical Specification Tolerance	5%
Application Classification	Class A

Measurement Conditions: STC 1000 W/m2 - AM 1.5 - Temperature 25°C

MECHANICAL PROPERTIES	METRIC
Module Weight	22 kg
Dimensions (H x L x D)	2036 x 996 x 40mm
Maximum Surface Load (Wind / Snow)	2400Pa rear load / 2400Pa front load
Hail Impact Resistance	ø 25mm at 83 km/h
Cells	72 [12x6] Mono-crystalline (158.75 x 158.75mm)
Glass	3.2mm tempered glass, high transmittance, anti-reflective coating
Cables & Connectors (Refer to Installation Manual)	300mm, 1000mm, 1200mm - 4mm², 12 AWG (UL) MC4 from Staubli
Backsheet	High durability, UV resistant, PV backsheet

22 kg	8
2036 x 996 x 40mm	6
2400Pa rear load / 2400Pa front load	2
ø 25mm at 83 km/h	0 20 40 60
72 [12x6] Mono-crystalline (158.75 x 158.75mm)	
3.2mm tempered glass, high transmittance,	25 Degree 45 Degree
anti-reflective coating	65 Degree
300mm, 1000mm, 1200mm - 4mm², 12 AWG (UL) MC4 from Staubli	Temperatures
High durability, UV resistant, PV backsheet	
Anodized aluminum alloy black frame	
3 diodes- 30SQ045T (45V max DC blocking voltage, 30A	max forward rectified current)
IP68 rated, TUV and UL certified	

-1000 W/m^2 -800 W/m^2 200 W/m/2 Irradiances

I-V CURVES

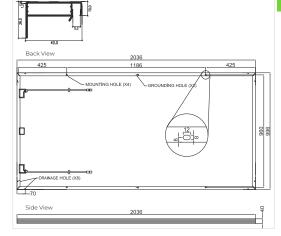
TEMPERATURE RATINGS	
Temperature Coefficient Isc	0.036% /°C
Temperature Coefficient Voc	-0.27% /°C
Temperature Coefficient Pmax	-0.36% /°C
Nominal Module Operating Temperature	42 ± 3°C
Operating Temperature	-40°C ~ +85°C



Frame Bypass Diodes

Junction Box


Fire Rating



# WARRANTY

Product Warranty: 25 years Perfomance Warranty: ≥ 97% end of 1st year

≥ 90% end of 12th year ≥ 80% end of 25th year



UL 61730-1/-2, CSA C22.2 #61730-1/-2, IEC 61730-1/-2

- Datasheet is subjected to change without prior notice, always obtain the most recent version of the datasheet.

- Caution: For professional use only, the installation, handling, and cleaning of PV modules should only be performed by qualified professionals. Read the installation Manual for mounting specifications before handling, installing and operating modules.





















ELECTRICAL SPECIFICATIONS	SOLAR SIDING DARK GREY
Test Conditions	STC
Module Power (Pmax)	345W
Maximum Power Voltage (Vpmax)	40.6V
Maximum Power Current (Ipmax)	8.50A
Open Circuit Voltage (Voc)	48.9V
Short Circuit Current (Isc)	8.94A
Module Efficiency	17.0%
Maximum System Voltage (VDC)	1000V (IEC/UL)
Series Fuse Rating	20A
Power & Other Electrical Specification Tolerance	5%
Application Classification	Class A

Measurement Conditions: STC 1000 W/m² - AM 1.5 - Temperature 25°C

MECHANICAL PROPERTIES	METRIC
Module Weight	22 kg
Dimensions (H x L x D)	2036 x 996 x 40mm
Maximum Surface Load (Wind / Snow)	2400Pa rear load / 2400Pa front load
Hail Impact Resistance	ø 25mm at 83 km/h
Cells	72 [12x6] Mono-crystalline (158.75 x 158.75mm)
Glass	3.2mm tempered glass, high transmittance, anti-reflective coating
Cables & Connectors (Refer to Installation Manual)	300mm, 1000mm, 1200mm - 4mm², 12 AWG (UL) MC4 from Staubli
Backsheet	High durability, UV resistant, PV backsheet

Cables & Connectors (Refer to Installation Manual)	300mm, 1000mm, 1200mm - 4mm <sup>2</sup> , 12 AWG (UL)	Temperatures
Cables a Commerce of Refer to madiation mandaly	MC4 from Staubli	
Backsheet	High durability, UV resistant, PV backsheet	
Frame	Anodized aluminum alloy black frame	
Bypass Diodes	3 diodes- 30SQ045T (45V max DC blocking voltage, 30A max forward rectified current)	
Junction Box	IP68 rated, TUV and UL certified	
Fire Rating	Type II	
TEMPERATURE RATINGS	WARRANTY	

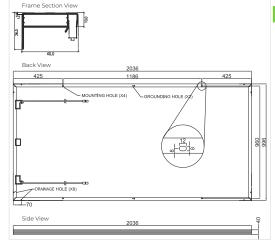
TEMPERATURE RATINGS	
Temperature Coefficient Isc	0.036% /°C
Temperature Coefficient Voc	-0.27% /°C
Temperature Coefficient Pmax	-0.36% /°C
Nominal Module Operating Temperature	 42 ± 3°C
Operating Temperature	-40°C ~ +85°C

### 

I-V CURVES

——15 Degree ——5 Degree ——25 Degree ——45 Degree ——65 Degree

### ENGINEERING DRAWING



### CERTIFICATIONS

UL 61730-1/-2, CSA C22.2 #61730-1/-2, IEC 61730-1/-2

- Datasheet is subjected to change without prior notice, always obtain the most recent version of the datasheet.

- Caution: For professional use only, the installation, handling, and cleaning of PV modules should

To dutastiese.

- Caution: For professional use only, the installation, handling, and cleaning of PV modules should only be performed by qualified professionals. Read the installation Manual for mounting specifications before handling, installing and operating modules.






















ELECTRICAL SPECIFICATIONS	SOLAR SIDING DOVE GREY
Test Conditions	STC
Module Power (Pmax)	350W
Maximum Power Voltage (Vpmax)	41.0V
Maximum Power Current (Ipmax)	8.54A
Open Circuit Voltage (Voc)	48.9V
Short Circuit Current (Isc)	9.07A
Module Efficiency	17.3%
Maximum System Voltage (VDC)	1000V (IEC/UL)
Series Fuse Rating	20A
Power & Other Electrical Specification Tolerance	5%
Application Classification	Class A

Measurement Conditions: STC 1000 W/m² - AM 1.5 - Temperature 25°C

MECHANICAL PROPERTIES	METRIC
Module Weight	22 kg
Dimensions (H x L x D)	2036 x 996 x 40mm
Maximum Surface Load (Wind / Snow)	2400Pa rear load / 2400Pa front load
Hail Impact Resistance	ø 25mm at 83 km/h
Cells	72 [12x6] Mono-crystalline (158.75 x 158.75mm)
Glass	3.2mm tempered glass, high transmittance, anti-reflective coating
Cables & Connectors (Refer to Installation Manual)	300mm, 1000mm, 1200mm - 4mm², 12 AWG (UL) MC4 from Staubli
Backsheet	High durability, UV resistant, PV backsheet

Type II

	$\parallel \parallel$	
	-111	H
	- 111	
	_111	
20	40	60
egree =	-5 Degr	ee
egree =	-45 Deg	gree
egree		
empera	tures	
	egree = egree = egree	egree ——5 Degr egree ——45 Deg

-1000 W/m^2-800 W/m^2 200 W/m/2

TEMPERATURE RATINGS	
Temperature Coefficient Isc	0.036% /°C
Temperature Coefficient Voc	-0.27% /°C
Temperature Coefficient Pmax	-0.36% /°C
Nominal Module Operating Temperature	42 ± 3°C
Operating Temperature	-40°C ~ +85°C

Anodized aluminum alloy black frame

IP68 rated, TUV and UL certified

Product Warranty: 25 years Perfomance Warranty: ≥ 97% end of 1st year ≥ 90% end of 12th year ≥ 80% end of 25th year 12 End of Year

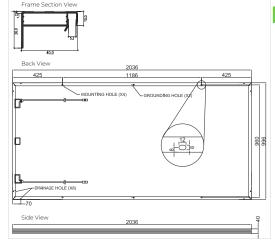
#### ENGINEERING DRAWING

Frame

Bypass Diodes

Junction Box

Fire Rating



### CERTIFICATIONS

3 diodes- 30SQ045T (45V max DC blocking voltage, 30A max forward rectified current)

UL 61730-1/-2, CSA C22.2 #61730-1/-2, IEC 61730-1/-2

- Datasheet is subjected to change without prior notice, always obtain the most recent version of the datasheet.

- Gaution: For professional use only, the installation, handling, and cleaning of PV modules should only be performed by qualified professionals. Read the Installation Manual for mounting specifications before handling, installing and operating modules.













## **ENDLESS MATERIAL OPTIONS**



We offer an endless variety of active and non-active materials, colors, textures, and finishes of cladding facing, suitable for any application.





## SHOWROOM

Mayhouse, 5. května 1746/22, 140 00 Praha 4-Nusle, Czech Republic

Let's stay in touch



www.lskgreengroup.com

